









maxi lime

CONDENSATE REMOVAL PUMP

Designed for larger units & humid environments. The Maxi Lime elbow pump gives you supreme power when needed. ('Pump only pack' also available).



35L/h max. flow



15m max. rec. head (flow rate 10L/h)

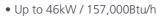


35dB(A)

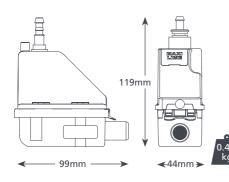


- Sits in trunking elbow
- Left or right install
- Range of trunking systems
- Easy access for servicing

SUITABILITY









MAXI LIME SYSTEM OPTIONS		
System	Colour	Part No.
BBJ (Aerco)	O Ivory	FP2213
Inoac † S0mm → S0mm → S0mm	O Ivory	FP2214
Artiplastic 79mm	O Ivory	FP2405
Maxi Lime Replacement	t [†]	FP2215

SUGGESTED XTRA ACCESSORIES System Part No. FP2620 1 Amp Fuse Tube To Soil Stack FP2038 Adaptor Vinyl Tube Braided AX5100 1/4" (6mm)

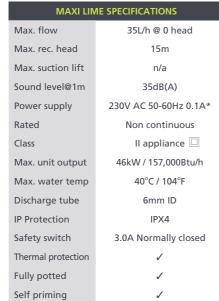
For more installation accessories take a look at our Aspen Xtra range

INI	THE	PO
1114	11115	DU/

Maxi Lime pump (inc. 750mm discharge tube with 6mm ID connector and 1.5m hard wired power cable) • 220mm Lime green inlet hose 14mm ID • 150mm Vinyl breather tube 6mm ID • Anti siphon device • Elbow front and back • 800mm conduit front and back • Internal conduit sleeve (Slimline system only) • Gasket (BBJ and Inoac/Inaba systems only) • Ceiling plate • Drain connector kit • Fixing kit • Install manual

Download manual at aspenpumps.com

View install video at aspenpumps.com



- Other voltages available
- $^{\scriptscriptstyle \dagger}$ Pump only no trunking included











sales@aspenpumps.com